
# Pittsford Community Center Tour July 2018 \* Update \*

# **Garden Level**



# Hallway - Garden Level



# Hallway – Garden Level



## **Child Care Room - Garden Level**



## Hallway – Garden Level




#### Hallway – Garden Level (June) Ceiling tile is in – Walls are being finished



#### **Child Care – Garden Level**




## Youth Program Room – Garden Level



## Youth Program Room – Garden Level (June) Ceiling Tile and lights are in - Millwork has been installed



# Youth Program Room Rendering



# Youth Activity Room – Garden Level



#### Youth Activity Room – Garden Level (June) Sink, Countertop, lights and Millwork installed



## Locker Room – Garden Level



#### Locker Room (June) ADA showers and lockers are installed



## **Mechanical Room**



#### Mechanical Room (June) Most of the mechanical pieces are complete and ready This room will be painted and used as storage



## South Entrance



# South Entrance – New Lobby




#### South Entrance – New Lobby (June) Walls and windows have been installed.




## South Entrance – Lobby Rendering



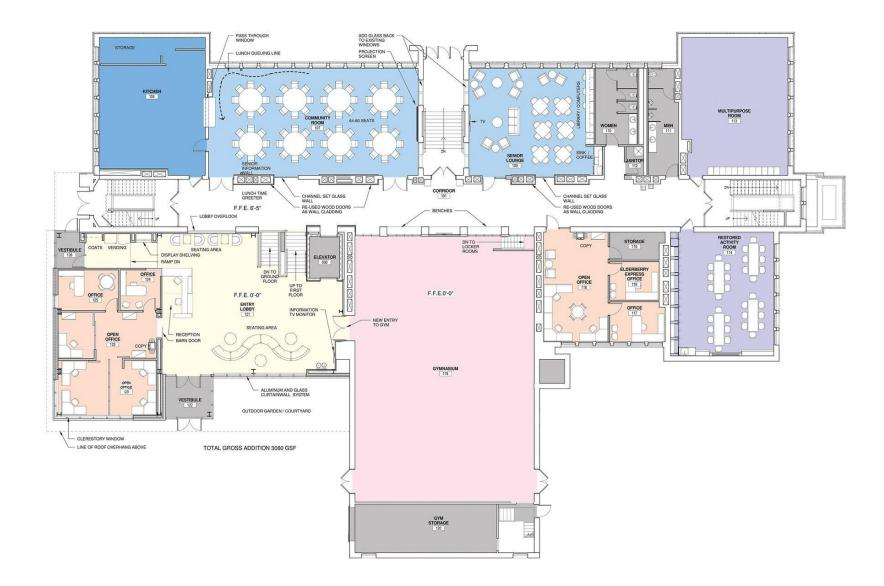
# South Entrance – Lobby Rendering



# South Entrance – Lobby Rendering




# **First Floor**



# Hallway - First Floor



## **Welcome Desk - First Floor**




## **Staff Office – Front Floor**



# East Hallway – First Floor



# West Hallway – First Floor



# First Floor Hallway - (June)



## Lobby Entrance from First Floor Hallway - (June)



## **Senior Lounge – First Floor**



# Senior Lounge – First Floor (June)



# Senior Lounge – First Floor (June)



# Senior Lounge Rendering



## **Senior Dining Room – First Floor**



## **Senior Dining Room – First Floor**



## Senior Dining Room – First Floor (view for service window)




## Senior Dining Room – First Floor (June)




## Senior Dining Room Rendering



## **Senior Activity Room – First Floor**




## **Senior Activity Room – First Floor**



## Senior Activity Room – First Floor (June)




## **Senior Center Staff Offices - Including Elderberry**




#### **Senior Center Staff Offices - Including Elderberry**



## Senior Center Staff Offices - Including Elderberry (June)



#### **North Entrance – First Floor**



#### **North Entrance – First Floor**



## **Gymnasium – First Floor**




## Gymnasium – First Floor (June) Prep for new floor has begun



#### **Senior Center Kitchen – First Floor**



#### **Senior Center Kitchen – First Floor**




#### Senior Center Kitchen – First Floor (June) Equipment is being installed



Senior Center Kitchen – First Floor (June) Equipment is being installed




#### Senior Center Kitchen – First Floor (June) Equipment has been installed



#### Restored Activity Room (original woodwork, tin ceiling, and wood floors)





## Restored Activity Room (June) Tin Ceiling is finished and lights are installed

## Restored Activity Room (June) Tin Ceiling is finished and lights are installed




## **Second Floor**




## Large Classroom – Second Floor



## Large Classroom – Second Floor (June)




## **Classroom Rendering**



#### Large Dance Room – Second Floor



## Large Dance Room – Second Floor (June) Floor has been refinished. Ceiling and millwork has been installed.




## Multi-Purpose Rooms – Second Floor




#### Multi-Purpose Rooms – Second Floor (June) New floors and millwork are installed.






## Bathrooms





## Bathrooms (June)





## **Drinking Fountains**

# Thank you!